
# Direct Supply® Panacea® Original Bariatric Mattresses



#### Benefits

- Die-cut, high-density top layer in the head and torso area provides comfortable pressure reduction
- Die-cuts create individual load-bearing cells to cradle residents, and allow air to flow and cool the sleep surface
- High-resiliency, 4"H super-soft foam heel area is 59% softer than the mattress body to protect vulnerable heels
- Built-in firm perimeters make for easier transfers, and help reduce the risk of falls and entrapment
- Full-length base provides a firm, supportive foundation to prevent bottoming out
- 4-way stretch cover is low shear, antimicrobial, fluid resistant, breathable and allows for maximum resident immersion and envelopment; heavy-duty, fluid-proof

#### Specifications

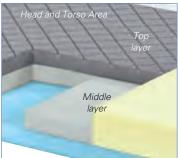
- 800 lb. capacity
- 5-year full, non-prorated limited warranty on foam
- Meets 16 CFR 1633
- 35"W x 7"H


These pressure redistribution support surfaces are appropriate for use as part of an overall care plan to prevent and treat decubitus ulcers. Resident-specific assessment could alter your particular usage of these mattresses.



### Direct Supply® Panacea® Original Bariatric Mattresses









#### Foam

#### Head and Torso Area Top Layer – 2"H

- Die-cut, soft foam top layer in the head and torso for effective pressure management
- Diamond-cut, die-cut top layer permits airflow to keep the mattress cool and dry as well as creates channels to reduce shear and friction

#### Head and Torso Middle Layer - 2"H

 A firmer layer of foam to provide additional support for therapeutic top layer

#### Bottom Layer - 3"H

- A firmer layer of durable foam, providing support and longevity for the entire mattress
- · Prevents resident from bottoming out

#### Heel Area – 4"H Top Layer

• Ultra soft, high-resiliency foam to cradle the vulnerable heel area

#### Firm Side Perimeters

 Built-in firm foam perimeters make for easier transfers and help prevent falls

#### Cover

#### Low-shear, antimicrobial, fluid-resistant

- Four-way stretch top cover wicks away heat and moisture, allows for maximum resident immersion
- · Bottom cover: vinyl, fluidproof

## Concealed zipper to prevent skin tears and protect foam from liquids

- Extra-large flap covers zipper to prevent contact with skin and prevent fluid from seeping in
- Zipper allows for easy cover removal and replacement if necessary

#### 800 lb. Capacity

#33780 Panacea Original Bariatric Mattress, 39"W x 80"L #33781 Panacea Original Bariatric Mattress, 42"W x 80"L #33782 Panacea Original Bariatric Mattress, 48"W x 80"L #33783 Panacea Original Bariatric Mattress, 54"W x 80"L #33789 Panacea Original Bariatric Mattress, 39"W x 84"L #33790 Panacea Original Bariatric Mattress, 48"W x 84"L #33791 Panacea Original Bariatric Mattress, 54"W x 84"L

