

Sara® Flex

Designed to make every-day transfer and care tasks easier, Sara Flex equips one caregiver with the ability to assist a patient or resident from a seated to a standing position, in one natural movement.



ARJO MOBILITY GALLERY



C. Able to partially bear weight on at least one leg. Uses a wheelchair for moving a distance. Please contact Arjo for further information.





SCALE (OPTION)

Built in electronic scale shows the patient's weight on the display of the hand control.

CAREGIVER HANDLE ·

Curved handle enables the caregiver to choose where to hold.

EASY-TO-USE HAND CONTROL WITH DISPLAY

The hand control is on a long flexible cord that enables the caregiver to stay close to the patient throughout the transfer.

LOW HORIZONTAL FOOTPLATE

Keeping the patient's feet close to the ground means their knees are not raised too high, making the standing task easier.



The contrast-coloured angled patient handle positions the hands, wrists and elbows throughout the sit-to-stand movement.

FLEXIBLE SILICONE LEG SUPPORT

Curved design with a soft and flexible surface that supports the lower legs and knees throughout the sit-to-stand

movement.
Requiring no adjustments, the large surface caters for a broad range of patients while delivering good comfort.

FLEXIBLE SILICONE LEG STRAP

Positioned low and with and multiple adjustment options to ensure patients can be securely positioned from a seated to a standing position.

TOTAL LOCK BRAKES

Both axis of the wheels are lockable.









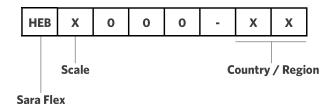
PRODUCT INFORMATION

GENERAL			
Maximum safe working load	200 kg (440 lbs)		
Lift weight (incl battery)	53 kg (117 lbs)		
Minimum total storage height	1162 mm (45 3/4")		
Minimum lifting height	991 mm (39")		
Maximum lifting height	1518 mm (59 3/4")		
External width legs closed	660 mm (26")		
External width legs open	1029 mm (40 1/2")		
Internal width leg closed	530 mm (20 7/8")		
Internal width leg open	899 mm (35 3/8")		
Leg clearance (floor to top of legs)	108 mm (4 1/4")		
Chassis clearance (floor to bottom of chassis)	23 mm (15/16")		
Lift total length	996 mm (39 3/16")		
rning radius 1208 mm (47 9/16")			
Lift protection class	IP24		
land control protection class IPX7 IPX7			
Battery 24V, 4 Ah			
Battery charge indicator			
Service meter - displays the total time in use (hours)			
Emergency stop and system failure override			
Automatic safety cut out if lowered onto an obstacle			
Low-friction castors, the rear two with brakes			
APPROVAL			
60601-1			
ISO 10535			
ELECTRICAL			
Degree of protection - electrical shock	Type BF		
Lift - protection class	IP24		
Hand control - protection class	IPX7		
Battery type	Rechargeable - sealed lead acid		
Battery part number	NDA0100-20		
Battery capacity	24V DC 4Ah		
Battery charger	NDA8200		
Lift - protection class - shock protection	Internally powered equipment		
Lift nominal voltage	24V DC		
Fuse	15A type AGC fuse		
Operating force of controls	ontrols < 5 N		
ximum duty cycle, lift actuator 10% Maximum (2 min ON / 18 min OFF)			
Maximum duty cycle, leg spread actuator	10% Maximum (2 min ON / 18 min OFF)		

50dB

Maximum sound power level

PRODUCT NOMENCLATURE





SC	ALE:
0	None
1	Standard scale
2	Class III scale

COUNTRY/REGION:		
00	Central Warehouse (Bare product)	
01	United State of America	
02	Canada	
03	Belgium	
04	Switzerland	
05	Germany	
06	France	
07	Netherlands	
08	United Kingdom	
09	Italy	
10	Spain	
12	Poland	

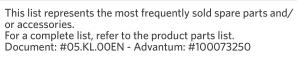
COUNTRY/REGION:		
13	China	
14	Middle East	
15	Portugal	
17	Czech Republic	
19	Lithuania	
20	Russia	
21	Turkey	
22	Australia	
23	New Zealand	
24	Slovakia	
25	Austria	
26	Hong Kong	

COU	NTRY/REGION:
27	Singapore
28	Japan
29	Korea
30	India
31	South Africa
32	Nigeria
33	Brazil
34	Scandinavia
98	Europe
99	International
N/A	Europe + UK

General Note: Product and accessories availability may vary depending on your region.

MOST COMMON SPARE PARTS AND ACCESSORIES

	ARTICLE #	DESCRIPTION	
1	NDA0100-20	Battery pack	
2	NDA8200-INT	Universal wall charger	
3	000.20485	Caster with brake 100mm (2pcs)	
4	000.20475	Caster 86 mm (2 pcs)	
5	AH1001017	Leg (2 pcs)	
6	700-27034	Leg Cover Kit Accessory	
7	AH1002790	Mast	
8	AH1001064	Lifting Arm Actuator	
9	AH1003008	Mast Cover front	
10	AH1003009	Mast Cover back	
11	AH1002975	Maneuvering/Caregiver Handle	
12	700-27044	Leg Strap attachment	
13	700-27041	Central hook kit	






























COMPATIBLE SLINGS

ARTICLE #	NAME	SIZE
MAA3060M	Transfer Sling, Roll	One
MAA3061M	Transfer Sling, Flat	One size
MAA3070M	Standing Sling, Roll	One size
MAA3071M	Standing Sling, Flat	One size
MFA3000	SARA 3000 Flites	One
TSS.500 → TSS.504	Sara 3000 Standing Sling with fixed support belt	S M L XL XXL
TSS.500S-IC → TSS.503S-1C	Sara 3000 Standing Sling with separate support belt 1 Clip closing	S M L XL
$TSS.500W \to TSS.503W$	Wipeable Standing Clip Sling	S M L XL
TSS.501SV → TSS.502SV	Sara 3000 Standing Sling with separate support belt and hook and loop fastener	
TSS.511	SARA 3000 Transfer Sling	One size
TSS.501A → TSS.503A	Sling split hook and loop attachement 1 clip	M L XL

Note: Article numbers with "A-suffix" (e.g. TSS-501A) has a BAA (Buy American Act) compliant country of origin.

SPACE REQUIREMENTS



For more information about Space requirement, consult the Arjo Guide for Architects and Planners website.





- Blue area shows the minimum working area required for the staff to be able to use the floor lift in an ergonomic way from one side.
- Light blue area shows required extension of working area to facilitate activities from either side to provide adequate access for the patient, floor lift and assisting carer.