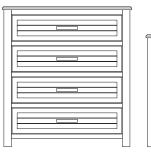
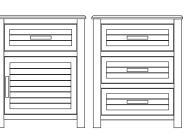
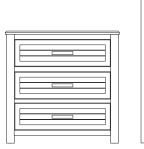
Maxwell homas By Direct Supply Goldendale Collection







Description	Dimensions
1-Door, 1-Drawer Bedside Cabinet	20¼"W x 17"D x 29½"H
1-Door, 1-Drawer Bedside Cabinet with Locking Top Drawer	20¼"W x 17"D x 29½"H
3-Drawer Bedside Cabinet	20¼"W x 17"D x 29½"H
3-Drawer Bedside Cabinet with Locking Top Drawer	20¼"W x 17"D x 29½"H
3-Drawer Wide Bedside Cabinet	24"W x 17"D x 29½"H
3-Drawer Wide Bedside Cabinet with Locking Top Drawer	24"W x 17"D x 29½"H
4-Drawer Chest	34"W x 17"D x 38"H
1-Door, 2-Drawer Wardrobe	27½"W x 25"D x 72"H

All cabinets are available with locks on the top drawers

- Must be specified at time of order
- Keyed units have two keys per lock
- Master keys available when specified at time of order

Features:


- Thermolaminate and melamine surfaces promote superior moisture resistance and durability
- Durable dowel, glue and screw construction
- ³/₄ pull drawer stops for added safety and euro-style roller drawer slides
- Vented back panels promote airflow
- Nylon floor glides on all cabinets
- Drawer boxes feature vinyl miter-fold construction for superior moisture resistance
- Sealed drawer boxes help contain moisture
- · Hand cut-outs in back panel for easier moving
- Adjustable-height hanging rod in wardrobes
- Shelves in units with doors
- · Reversible door swing on 1-door, 1-drawer bedside cabinets and 1-door. 2-drawer wardrobes
- Drawer faces can be removed for repair or replacement
- Optional faux-stone tops feature the high-end look of stone with the durability of seamless thermolaminate construction
- 7-year limited warranty

Certifications:

- BIFMA X5.5 2011 compliant
- TSCA Title VI Compliant

Customization:

• Customized sizes are available, but may require a minimum guantity and additional production times



Hardware:

- Magnetic door stops
- Hidden inset door hinges



Thermolaminate Finishes

